

# INSTALLATION GUIDE

# NOOSA FRAMED LED MIRROR

#### **IMPORTANT CONDITIONS**

Please inspect thoroughly before installation to ensure that the product has not been damaged and is correct.

No claims for damage or incorrect items will be recognised after installation.

Device is for indoor use only.

This light must be installed in accordance with current AS/NZS wiring rules.

This device contains no serviceable parts.

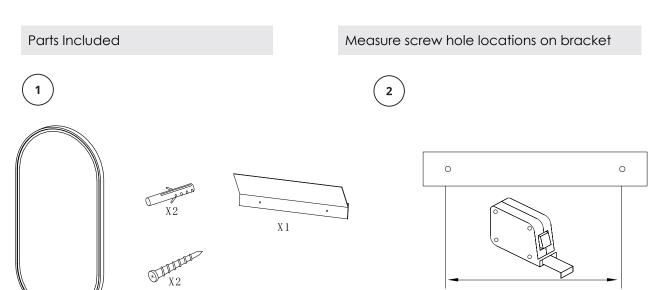
If the supply cord is damaged it must be replaced by the manufacturer, its service agent or similar qualified persons in order to avoid potential hazard.

#### **CONDITIONS:**

- 1. Items must be installed by a licensed tradesperson only,
- 2. The installation of the product is in accordance with the instructions provided.

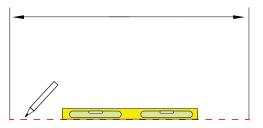
Notes: This device contains no serviceable parts.

If the supply cord is damaged it must be replaced by the manufacturer, its service agent or similar qualified persons in order to avoid potential hazard.

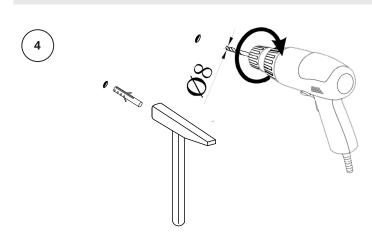


When marking for screw, ensure level with mirror rear bracket

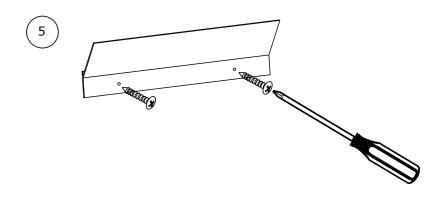




Drill holes for mounting screws provided, ensure these are drilled into supporting wall (throughmasonary, brick wall or noggins to support the cabinet load).



Drill the screw into the wall



#### Check Products For Any Damages

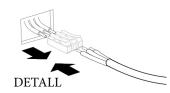
### Wiring from light fitting

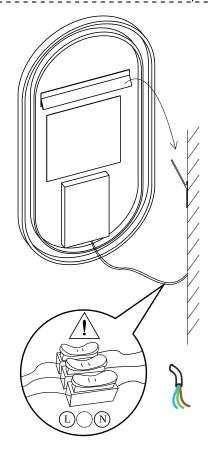
Neutral(usually two black)

Earth(green/yellow sleeved copper)

Switched live(usually single black)

Brown(L)





## Wiring from light fitting

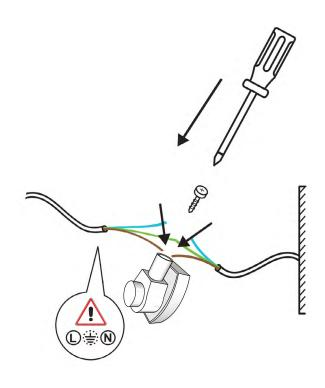
Neutral(usually two black) — — — — — — — Blue(N)

Earth(green/yellow sleeved copper) — — — — — — — Green/Yellow ⊕

Switched live(usually single black) — — Brown(L)

6. Check Products For Any Damages





Device is for indoor use only.

This light must be installed in accordance with current AS/NZS wiring rules. This device contains no serviceable parts.

If the supply cord is damaged it must be replaced by the manufacturer, its

Device is for indoor use only.

This light must be installed in accordance with current AS/NZS wiring rules. This device contains no serviceable parts.

If the supply cord is damaged it must be replaced by the manufacturer, its