TIP GUIDE ultrasonic bone surgery

Create it

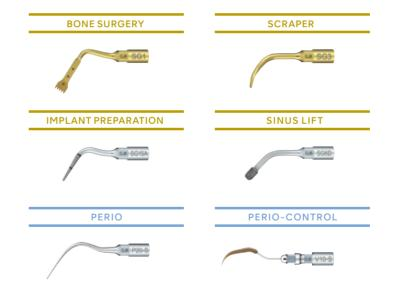
www.nsk-dental.com
IMIPR-D1150EN v2 2021-10-13.GLB





VARIOSURG TIP LINEUP

SURG	SURG mode for bone surgery
PERIO	PERIO mode for maintenance
ENDO	ENDO mode for root canal treatment





SURG

BONE SURGERY P05-P12
SCRAPER ······ P13-P14
EXTRACTION P15-P16
SOCKET LIFT (CRESTAL APPROACH) P17-P20
IMPLANT PREPARATION ······ P21-P24
SOCKET LIFT (CRESTAL APPROACH) P25-P26*
SINUS LIFT P27
SINUS MEMBRANE DETACHMENT ······ P28

PERIO

SCALING	P29-P31
PERIO	P32
PERIO-CONTROL	P33-P34

ENDO

ENDODONTICS ······ P35-P36

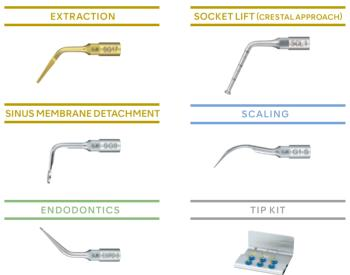
---- P37-P40 TIP KIT ······

*Pictures provided by Yasuhiro Kizu, D.D.S., Ph.D. OMFC (ORAL & MAXILLOFACIAL CARE CLINIC YOKOHAMA)





The tips are designed to preserve tissue, maintain cutting speed and easily cut into bone. Saw like teeth on an uneven blade edge enhances bone cutting. This also reduces clogging to maintain cutting speed.



VarioSurg 3

EVOLVED POTENTIAL

Embodying the Pursuit of Perfection

Ultrasonic bone surgery systems are essential in modern surgical and implant treatment. The powerful VarioSurg3 handpiece features a slim and lightweight body that ensures minimal hand fatigue and outstanding visibility. A variety of tips makes procedures easier and stress-free to help provide more precise and efficient treatment.








BONE SURGERY

BONE SURGERY For chin bone harvests, notably for the mental foramen and mandibular ramus. For general bone surgery.





* The direction of the tip's curve is defined by the tip's anterior view.



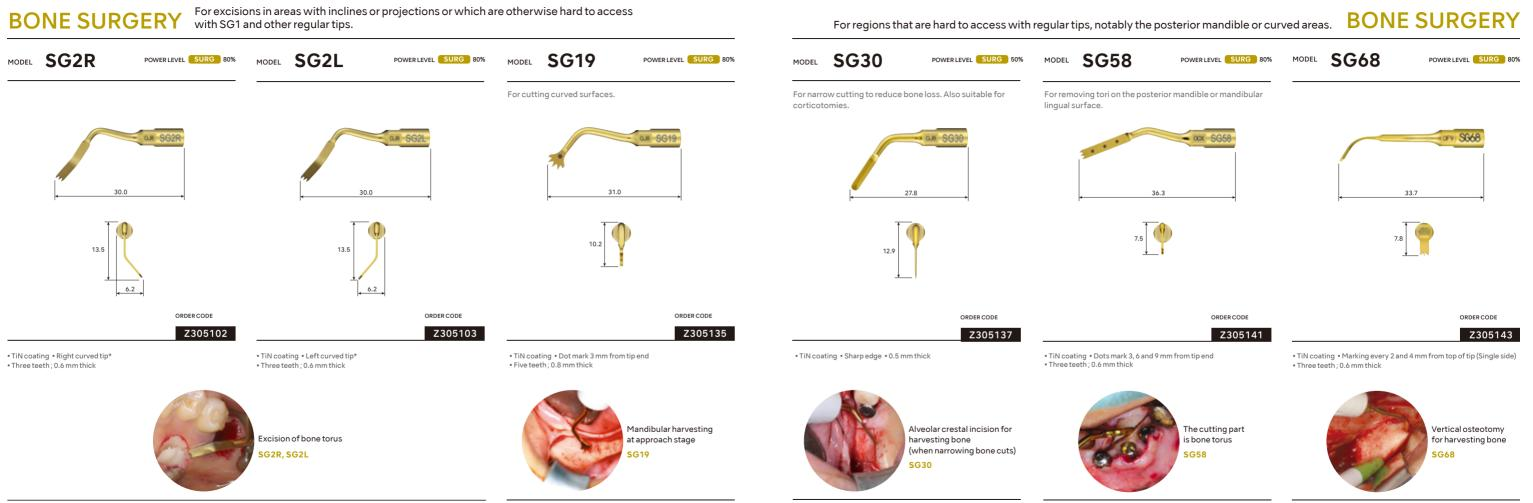




ORDER CODE

Z305157

* The direction of the tip's curve is defined by the tip's anterior view.



* The direction of the tip's curve is defined by the tip's anterior view.

For flattening the alveolar crest or harvesting bone fragments.

MODEL SG4

11.4

• TiN coating • Edge spatula tip

Double-edged scraper

POWER LEVEL SURG 80%

ORDER CODE

Alveolar crest flattening

Z305104

WE SG

28.0

12.0

• TiN coating • Triple sided edge spatula tip

Single-edged scraper



als.

SCRAPER





SG3



SCRAPER









- TiN coating Rounded edge spatula tip
- Single-edged scraper

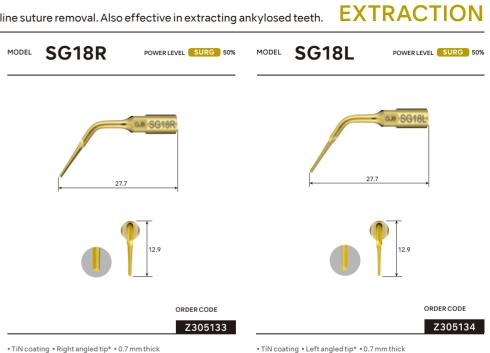




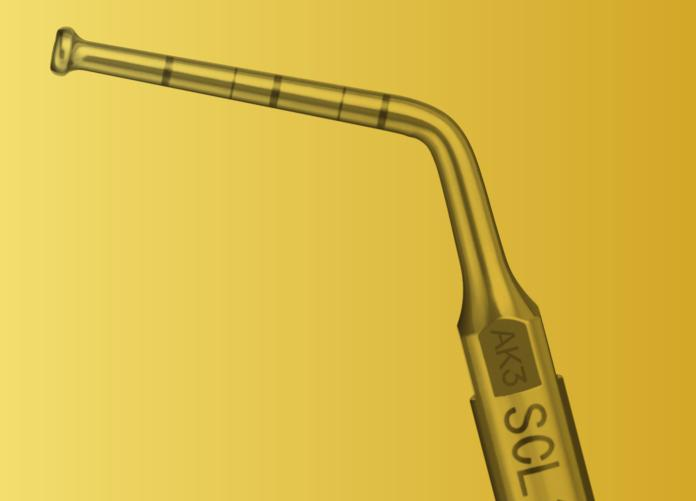
Ruptures the periodontal ligament to streamline suture removal. Also effective in extracting ankylosed teeth. SG17 MODEL SG18R MODEL POWER LEVEL SURG 80% 0.8 56 27.8 27.7 13.0 ORDER CODE Z305132 • TiN coating • 0.7 mm thick

EXTRACTION






Extraction SG17, SG18R, SG18L

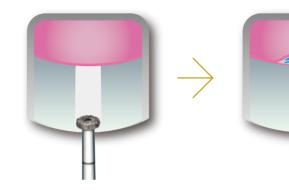


SOCKET LIFT (CRESTAL APPROACH)

SOCKET LIFT (CRESTAL APPROACH) Socket lift procedures.

The socket lift tip enhances the safety of procedures, being less invasive and enabling sinus lifts with short chair times. Osteotomy with ultrasonic vibration reduces the risk of damage to the Schneiderian membrane. Eliminating hammering taps through the osteotome technique reduces patient discomfort and potential dizziness.





A starting point is added to trigger bone formation.

Bone formation to prepare implant site.

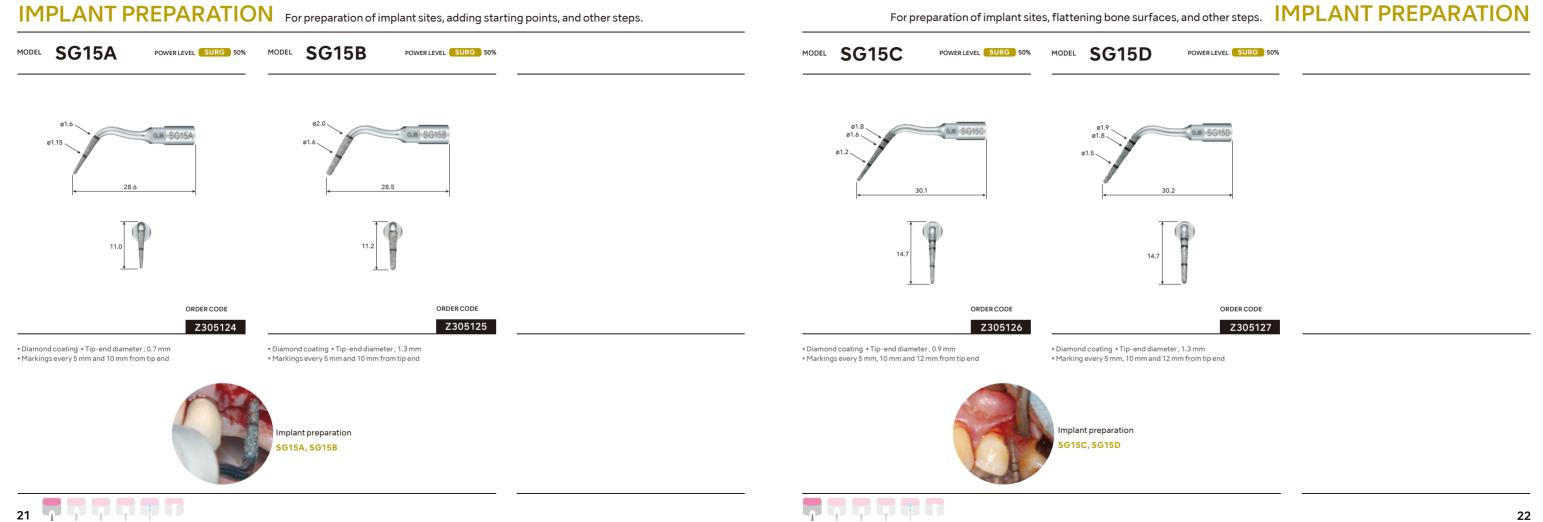
Implant site expansion and formation.


Maxillary sinus perforation and bone formation on alveolar ridge.


internal irrigation.

Reliably elevate the maxillary sinus membrane with

Forms implant preparation site once maxillary sinus membrane is elevated.







Implant preparation site depth can be measured using markings on the tip.



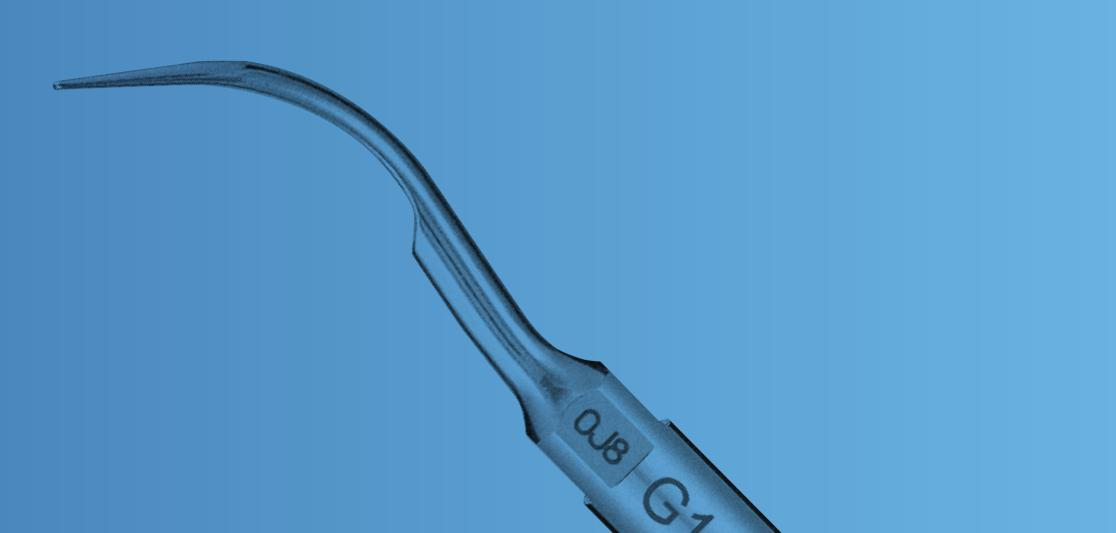


Implant preparation site depth can be measured using markings on the tip.










SCALING


SCALING Removal of supra gingival tartar, tartar narrow interdental space, marginal gingival calculu	us.	
MODEL G1-S POWER LEVEL SURG 50%	MODEL P20-S POWER LEVEL PERIO 100%	MODEL P25R-S POX
		Removal of Biofilm furcation area.
31.3 ,	36.4	36.5
		7.6
ORDER CODE Z305113	ORDER CODE	
	2303114	• Right curved type*
Single rooted / Multi rooted G1-S	Single rooted / Multi rooted P20-S	




^{*} The direction of the tip's curve is defined by the tip's anterior view.

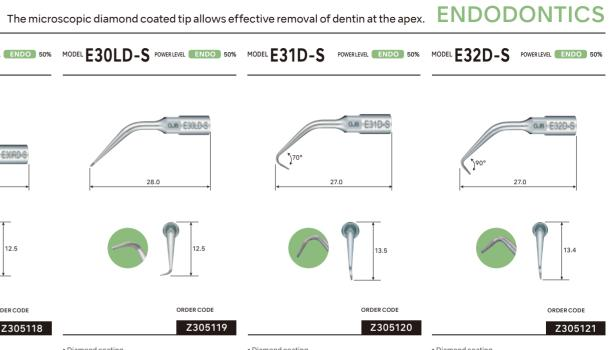
ING

PERIO-CONTROL For maintaining the upper structure of implant-supported dental prosthesis.



PERIO-CONTROL





- Diamond coating For anterior and posterior teeth (70°)
- Diamond coating
- For anterior teeth (90°)



TIP KIT

MODEL Basic H-S Kit



• H-SG1, SG3, SG5, SG6D, SG7D, SG11 Tip holder



MODEL Sinus Lift Kit

Contents • SG1, SG3, SG6D, SG9, SG10, SG11 • Tip holder



SINUS LIFT

BONE SURGERY

SINUS LIFT

SCRAPER

SINUS MEMBRANE DETACHMENT

ORDER CODE

Y1002775

ORDER CODE



MODEL Bone Cut Kit

- Contents • SG1, SG2R, SG4, SG2L, SG6D Tip holder


MODEL Endo-S Kit

Contents • G1-S, E30RD-S, E30LD-S, E31D-S, E32D-S • Tip holder



ORDER CODE

MODEL Implant Preparation Kit









ORDER CODE

Y1002842

MODEL Socket Lift (CRESTAL APPROACH) Kit for Regular Size Implant

Contents

- SCL1D, SCL2D, SCL1
- VS Tip Wrench Tip holder Manual



SOCKET LIFT (CRESTAL APPROACH

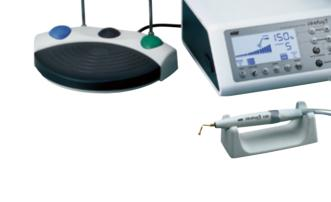
ORDER CODE



VarioSurg 3

Advantages

- Super slim handpiece with LED
- Extensive tip range for a wide range of applications
- Link 2 system with Surgic Pro2 (implant motor)



NAKANISHI INC.	www.nsk-dental.com			
700 Shimohinata, Kanuma				
Tochigi 322-8666, Japan				

Landsug 3 LED

- Voriofurg 3

NSK Europe GmbH www.nsk-europe.de Elly-Beinhorn-Strasse 8 65760 Eschborn, Germany

Specifications are subject to change without notice.

Complete Set

Optic MODEL

ORDER CODE

VarioSurg3 (230V) Y1002726

Contents

- Control Unit LED Handpiece with 2m cord FC-78 Foot Control
- Sterilization Cassette
 Handpiece Stand
- Irrigation tube (5 pcs.) and other accessories
- Basic H-S Kit (H-SG1, SG3, SG5, SG6D, SG7D, SG11 and Tip holder)

Complete Set without Foot Control

Optic MODEL

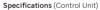
ORDER CODE

•

VarioSurg3 (230V) Non FT Y1002248

Contents

- Control Unit
 LED Handpiece with 2m cord
 Sterilization Cassette
- Handpiece Stand Irrigation tube (5 pcs.) and other accessories
- Basic H-S Kit (H-SG1, SG3, SG5, SG6D, SG7D, SG11 and Tip holder)



- Frequency : 28-32 kHz
- Power Supply : 230V 50/60 Hz
- Irrigation Flow Rate : 10-75 mL / min
- Programs : SURG x 5, ENDO x 2, PERIO x 2
- Dimensions : W 265 x D 220 x H 100 mm

NSK United Kingdom Ltd. www.nsk-uk.com Office 4, Gateway 1000, Arlington Business Park

Whittle Way, Stevenage, SG1 2FP, UK

NSK Dental Nordic www.nsk-nordic.com

rk Furstenbergsgatan 4 416 64 Gothenburg, Sweden



-