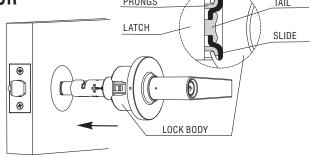
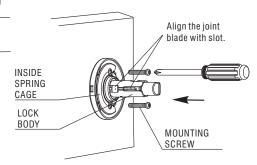


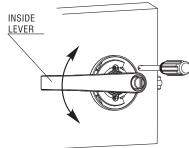
3A: Insert latch unit and fix it with two wood screws.



3B:Place lock body into position. Make sure that latch prongs engage chassis in housing, and slide engages latch tail.



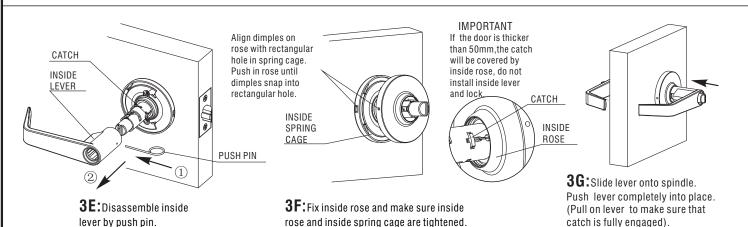
3C:Install inside spring cage, Screws should be tightened to its full length.



Correct

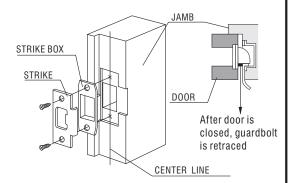
kevwav

3D: Fix the inside lever and check if the rotation is smooth. Adjust the radial clearance between inside spring cage and inside lever.



Allegion Australia www.allegion.com.au

INSTALL STRIKE



Allegion New Zealand www.allegion.co.nz

