# 724SR Series Slide Arm Door Closer



The Lockwood Rack & Pinion Slide Arm Series provides for a cleaner, more aesthetic appearance on the door whilst utilizing the same robust features and benefits of Rack and Pinion functionality.

Specifications		
Power	EN adjustable 2 to 4	
Back check (BC)	Adjustable	
Hold Open	Adjustable. Hold-open can be set at any angle up to 130° of opening	
Handing	Non-handed Suitable for left or right hand doors	
Cover	Clip-on	
Materials	Extruded aluminium body manufactured from high-performance silicon alloy	
Mechanism	Rack and pinion design	
Mounting	Regular and over-door	
Valves	Adjustable closing and latching speed valves with overload protection	

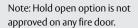
### Ordering Information

Model	Part Number	Finish
	724SRSSS 724SRPSS	Satin Stainless Steel Polished Stainless Steel
Slide Arm	724SRSIL	Silver
	724SRGLD	Gold
	724SRBLK	Black

For formed cover with these finishes add: 7724-171 (SSS,PSS,GLD) option 724SRSIL + 7724-171SSS = 724SRSSS

## Standards and Compliance

The Lockwood 724SR series closer has been successfully tested upto four hours (depending on type of doorset) on fire door assemblies in accordance with Australian Standard AS1905.1:2005, Part: Fire Resistant Door sets.





NOTE: Slide Rail installation may result in a spring strength loss of up to 30% in most cases. Please consider the application and usage of the door prior to selecting the appropriate door control.



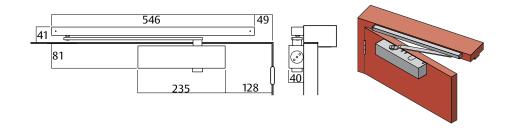
# 724SR Series Slide Arm Door Closer

#### 724SR Slide Arm Pull Sid $\epsilon$

#### **Part Numbers**

724SR

Closer installed on pull side of door. This mounting position permits opening of 130°.

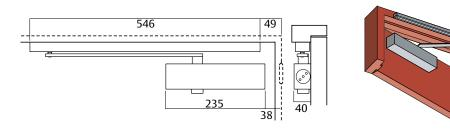


#### 7724SR Slide Arm Push Side

#### **Part Numbers**

724SR

Closer installed on push side of door. This mounting position permits opening of 115°.

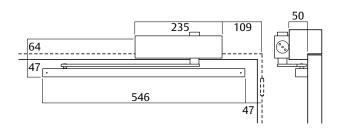


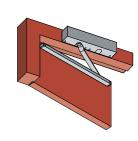
## 7724SR Slide Arm Over Door Mounting Push Side

## **Part Numbers**

724SR

Closer installed on push side of door and top rail where conditions do not allow parallel mounting. This mounting position permits opening of 115°.







Lockwood is the leading brand in the Australian locking industry. With an established reputation for high quality products, this iconic brand provides a wide range of locking solutions to residential housing, commercial, semi-commercial, building and industrial application markets. Lockwood is supported by an extensive distribution and after-sales support network. Our customers include retailers, architects, trade and industrial personnel, locksmiths and security dealers.

**ASSA ABLOY** is the global leader in door opening solutions, dedicated to satisfying end-user needs for security, safety and convenience.

**ASSA ABLOY** is represented in all major regions, in both mature and emerging markets, with leading positions in Australia, Europe and North America.



### The Lockwood 25 Year Mechanical Warranty

Our belief that we manufacture the finest premium products available in today's market place is backed by the Lockwood 25 Year Mechanical Warranty, ensuring that Lockwood continues to keep Australians safe by delivering security and peace of mind.

For warranty terms and conditions, please visit www.lockweb.com.au or call 1300WARRANTY

ASSA ABLOY Australia Pty Ltd 235 Huntingdale Road Oakleigh, Victoria, 3166 Australia

1300 LOCK UP (1300 562 587) lockweb.com.au

ASSA ABLOY New Zealand Ltd 6 Armstrong Road Albany, Auckland, 0632 New Zealand

info.nz@assaabloy.com Telephone +64 9415 7111 assaabloy.co.nz

